

# CONTENTS

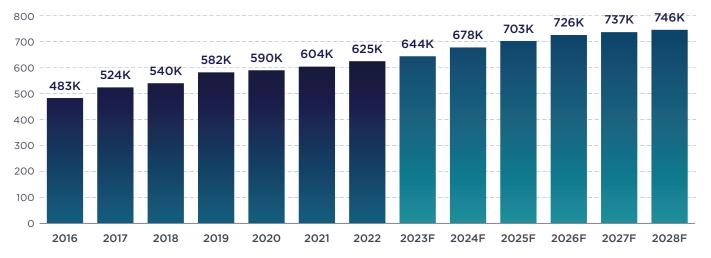
- 4 CRUISE UPDATE & FORECAST
- 10 CRUISE LEADERSHIP IN RESPONSIBLE TOURISM
- 22 CRUISE FACTS, FIGURES, & TRENDS
- 39 THE PRESENT & FUTURE VALUE OF CRUISE TOURISM
- 48 THE 2023-2028 ORDERBOOK

Intent to cruise is higher than it was in December 2019 continuing a trend that began in the last quarter of 2020

# 85% of travelers who have cruised will cruise again, 6% higher than pre-pandemic

Source: CLIA Cruise Traveler Sentiment, Perception, and Intent Survey (Dec.2022)

# Global cruise capacity is forecast to grow 19% to more than 746K lower berths from 2022 to 2028



#### Cruise capacity projections

Source: CLIA Cruise Forecast / Tourism Economics Note: Capacity measured at the beginning of the year.

Attracting 4 million new-to-cruise travelers is key to meeting the increase in global cruise capacity projected from 2023 to 2025

Every 1% increase in first-time cruise travelers (international travelers who have never cruised and are open to cruise) is equivalent to 4 million newto-cruise travelers.

Source: Analysis of CLIA Passenger Data, 2019 – 2021, CLIA Cruise Forecast /Tourism Economics (Dec. 2022); and UNWTO international tourist arrivals data (Jan. 2023)

# **CRUISE UPDATE & FORECAST** Cruise tourism is rebounding faster than international tourism arrivals

Cruise passenger volume is forecast to reach 106% of 2019 levels in 2023—with 31.5 million passengers sailing.

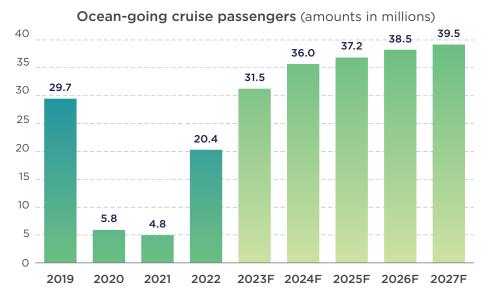
This compares to the UNWTO forecast t(January 2023) that international tourist arrivals in 2023 will be 80% to 95% of 2019 levels.

\*Forecast based on the baseline forecast from CLIA's Cruise Forecast (December 2022). This chart shows the range of passengers forecast based on a downside to upside analysis. The middle bar provides the baseline percentage of 2019 passenger volume; bars to the left and right provide the downside and upside forecast, respectively). CLIA analysis indicates the baseline forecast is the most likely scenario.



Source: CLIA Cruise Forecast/Tourism Economics (December 2022)

# Cruise continues to be one of the fastest-growing sectors of tourism



Source: CLIA Passenger Data, 2019 - 2021 and CLIA Cruise Forecast/Tourism Economics (December 2022)

# CRUISE LEADERSHIP IN RESPONSIBLE TOURISM

da.0

THE REPORT OF THE PARTY OF

Pilkir

### **CRUISE LEADERSHIP IN RESPONSIBLE TOURISM**

Cruise lines are following a path to decarbonisation with advancements in technology, infrastructure, and operations

- Multiple pilot projects and collaborative initiatives are underway.
- New engines and propulsion technologies are actively being planned and tested for use on cruise ships.

### Technology

#### Infrastructure

Operations







### **CRUISE LEADERSHIP IN RESPONSIBLE TOURISM**

Cruise lines are utilizing LNG now as a transitional fuel while cruise lines explore sustainable marine fuels and propulsion technologies

- LNG is currently the cleanest fuel available at scale while cruise lines are exploring sustainable marine fuels, including advanced biofuels and other renewable energy solutions, such as synthetic fuels, methanol, hydrogen, fuel cells and batteries.
- LNG-fueled vessels and infrastructure can use and deliver bioLNG and renewable synthetic LNG once these fuels become more broadly available

75%

of the CLIA-member cruise line fleet able to utilize sustainable fuels once available at scale 60% of be re

of ships scheduled to debut between 2023 and 2028 will rely on LNG fuel for their primary propulsion

### **CRUISE LEADERSHIP IN RESPONSIBLE TOURISM**

The number of CLIA-member cruise ships with shoreside power capability will more than double by 2028\*

#### Every CLIA-member ship being built today through 2028, except expedition, is scheduled to be fitted with shoreside power capabilities

• Currently, 30% of ships, representing 40% of capacity, is plug-in ready; 30% to be retrofitted

#### 29 cruise ports worldwide have at least one berth with onshore power; 20 additional ports funded or planned (by 2025)

• Less than 2% of the world's cruise ports have on-shore power; by 2025, 3% will have shoreside power



\*Based on scheduled orders as of the February 2022 order book

# PORTS WITH AT LEAST ONE CRUISE BERTH WITH SHORESIDE POWER (AS OF APRIL 2023)



#### **ACTIVE (29)**

#### PLANNED (19)

**DENMARK** Aarhus AUSTRALIA Sydney **ESTONIA** Tallin CANADA Halifax, NS | Montreal, QC | Vancouver, BC CHINA Qingdao | Shanghai | Shenzhen | Xiamen FRANCE Le Havre | Nice | Toulon **GERMANY** Bremen GERMANY Hamburg-Altona | Kiel | Rostock-Warnemünde ITALY Genoa **GREECE** Heraklion **ITALY** La Spezia NORWAY Bergen | Flam | Karmsund | KristiansandTrondheim MALTA Valetta SOUTH KOREA Incheon SWEDEN Verkö | Ystad NETHERLANDS Amsterdam | Rotterdam **NORWAY** Haugesund | Oslo **UK** Southampton SPAIN Barcelona | Bilbao USA Brooklyn, NY | Juneau, AK | Long Beach, CA Los Angeles/San Pedro, CA | Oakland, CA | San Diego, CA **SWEDEN** Stockholm San Francisco, CA Seattle, WA **UK** Portsmouth |Tyne FUNDED (8) **USA** Port Everglades, FL **FRANCE** Marseille **ITALY** Civitavecchia | Livorno NORWAY Alesund | Stavanger | Tromsø

SPAIN Cadiz

USA Miami, FL

# **CRUISE LEADERSHIP IN RESPONSIBLE TOURISM** Cruise is a model for responsible and sustainable tourism

#### Managed tourism

- Active collaboration with ports and destinations helps maximize the benefits of tourism for communities.
- Ship arrival and departure schedules are established with ports up to three years in advance—and most passengers participate in shore excursions organized by the cruise lines with local providers—providing destinations with advance information about tourism flows so they can plan accordingly.
- Collaborative, sustainable tourism initiatives led by the cruise industry, destinations, ports, community organizations, and stakeholders are helping to achieve mutual objectives to preserve the integrity, cultural heritage, and beauty of the world's most treasured destinations for future generations.

"We're seeing the cruise industry acting much more proactively in collaborating with port managers to better manage visitor flows."

> Randy Durband, CEO Global Sustainable Tourism Council



# **CRUISE LEADERSHIP IN RESPONSIBLE TOURISM** Cruise is a model for responsible and sustainable tourism

#### Responsible sourcing for food and supplies

- Cruise lines are working with organizations to source food responsibly (e.g., Marine Stewardship Council, the Aquaculture Stewardship Council, and others).
- Prioritizing local sourcing of food and other supplies:
  - Reduces the carbon footprint of the supply chain by reducing the distance food and supplies need to travel to get to the ships.
  - Supports local businesses and communities and, as a result, helps improve lives and the quality of life in the destinations our member-line ships visit.

#### Water production and conservation

 Cruise ships produce up to 90% of fresh water onboard and, through state-of-the-art systems and practices, conserve and repurpose water rather than draw from areas where resources are limited. The top three food trends this year and next are local culinary (61.11%), sustainable seafood (35.19%) and meat substitutes (24.07%).

#### 2023 F&B at Sea Trends Report



# **CRUISE LEADERSHIP IN RESPONSIBLE TOURISM** Cruise is a model for responsible and sustainable tourism

#### Sustainable and locally sourced tour excursions

- Many cruise lines offer a variety of shore excursion programs that are focused on sustainability and are pursuing sustainable tour excursion certification with respected conservation organizations and other groups based on the Global Sustainable Tourism Council's Industry Standard criteria.
- The wide range of sustainable shore excursions include those that take travelers to national parks, wildlife rehabilitation centers, biodynamic farms and sustainable businesses, as well as support species and habitat protection.
- In addition, many excursions include carbon-free walk, cycle, paddle or sail experiences rather than a coach tour.
- And because shore excursions are locally sourced, they create jobs that benefit local communities.

Cruise travel also provides opportunities for personal growth and greater understanding of the world by connecting people to places in ways that create greater understanding and appreciation for each other's cultures, as well as better awareness of the environment.



# **CRUISE LEADERSHIP IN RESPONSIBLE TOURISM** Ocean and marine life protection

Cruise lines have a range of dedicated programs for ocean and marine life protection. Examples include:

- Coral reef restoration
- Advanced wastewater treatment systems that rival land-based systems
- Agreement by CLIA cruise line members to avoid or voluntarily reduce vessel speed in sensitive areas or when marine life is observed
- Underwater noise and vibration reduction systems, including specially designed hulls, propellers, and noise suppression devices
- Partnerships with a variety of research and ocean and marine life protection organizations
- On-board scientists to support important research for the benefit of the ocean and marine life



### **CRUISE LEADERSHIP IN RESPONSIBLE TOURISM**

### CLIA-member cruise ships and operations become more sustainable and efficient every year

Cruise ships are subject to multiple inspections each year -announced and unannounced - for compliance with strict environmental and safety regulations.

Source: CLIA Environmental Technologies and Practices Report (October 2022) and individual cruise line sustainability reports. Projections are for the CLIAmember cruise line fleet, inclusive of current ships in service plus new ships coming online from the date of this report through 2028, and do not account for vessel retirements during that period. Vessels most likely to be retired first are those without, or unable to be retrofitted with. advanced environmental technologies.

#### Average age of ships in the **CLIA-member fleet** is 14.1 vears Using digital technology to be more energy efficient From tracking the energy use of appliances in a ship's galley to routing ships optimally, digital technologies

offer a new energy-saving tool Each new class of ship that is launched is around 20% more efficient than the last

#### 96% of ships have lowfriction hull coatings

Air lubrication systems and special hull coatings increase fuel efficiency by nearly 10%

#### 100% of new ships specified for Advanced Wastewater **Treatment Systems**

- Advanced wastewater treatment systems (AWTS) rival land-based facilities
- 78% of CLIA-member ships sailing fitted with AWTS

#### 38 LNG-powered ships specified to be in service by 2028

\_\_\_\_

....

- LNG reduces GHG more than 20%. SOx (99%), soot particles (98%), NOx (85%)
- LNG-fueled vessels can transition to bioLNG and renewable synthetic I NG once available at scale

#### Some ships repurpose 100% of waste

- Programs supporting land-free ship operations
- Surplus heat transferred from machinery to heat water for showers and pools

75% of the

at scale

**CLIA-member** 

fleet capable of

using sustainable

fuels once available

> Bio-digesters reduce food waste

#### Up to 90% of fresh water produced onboard

0000000

. . . . . . . . . . .

Through state-of-the-art systems and practices, cruise lines are able to conserve and repurpose onboard rather than drawing from areas where resources are limited

#### **Every CLIA-member ship** being built today, except expedition, is specified to have shoreside power capability **40%** of the CLIA cruise line member fleet is

Only 3% of the world's ports have onshore power

#### 88% of non-LNG new-build ships specified for EGCS

#### Exhaust gas cleaning systems (EGCS)

- **98% reduction** in sulfur oxide levels
- 50% reduction in typical total particulate matter (including elemental and organic carbon and black carbon)
- 12% reduction in nitrogen oxides
- 79% of global capacity utilizes EGCS

#### **Cruise lines have** dedicated programs and systems designed to protect marine life

- Members agree to avoid or voluntarily reduce vessel speed in sensitive areas
- Underwater noise and vibration reduction systems
- Onboard scientists to support important ocean and marine life research
- plug-in ready, **30%** to be retrofitted

----

. . . . . . . . . .

#### CRUISE LINES INTERNATIONAL ASSOCIATION 21

**1. Younger generations are the future of cruise** with 88% of Millennials and 86% of Gen-X travelers who have cruised before say they plan to cruise again.


2. There is more interest than ever before among Millennials and Gen-X travelers to take their first cruise with 73% of those who have never cruised indicating they will consider a cruise vacation. Millennials were most interested at 77%, followed by Gen-X at 73%.

3. To attract more first-time cruisers and meet the needs of repeat cruisers, cruise lines are offering both shorter and longer cruise itineraries. As a result, while the average cruise length continues to be around 7 days, the range of options for cruise duration has expanded.



Percentage of Millennials and Gen-X cruisers that plan to cruise again

Percentage of first-time cruisers interested in cruising



Top 15 trends we are tracking now

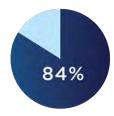


5. There is an acceleration of environmental technologies and practices present on cruise ships as the industry pursues net-zero carbon cruising by 2050. See pages 20-21 for examples of some of these features.

**4.** Solo cruise travel is on the rise. Cruise lines are responding by increasing the number of single-cabins in new ships and retrofitting some of their existing ships to include additional cabins designed for those traveling alone.



6. The commitment of cruise travelers and potential new-to-cruise travelers to the environment is on the rise with 50% of current and potential cruise travelers saying they are more committed to making travel decisions based on environmental impacts than they were three years ago.



7. Cruise lines are increasingly offering environmental education and sustainable tour experiences for passengers. As a result, 84% of cruise travelers are more aware of the responsible nature of cruise travel and the importance of the environment.

8. The number of accessible cabins across the cruise line fleet is increasing. The increase is helping to meet the needs of cruise travelers who have limited mobility, or who are traveling with someone with limited mobility--the vast majority of whom (across every generation) say they view a cruise holiday as the only travel option that meets their needs. Similar results are showing up related to sensory and cognitive considerations.





**9.** Younger cruise travelers—from Gen Z to Millennials to Gen X—turn to travel advisors to book their cruises more so than any other generation (50% more than Traditionalists and Baby Boomers).

**10. Cruise holidays appeal to those looking for multi-generational travel options.** Today 73% of cruise travelers are sailing with family members that represent at least two generations.



11. The CLIA-member cruise line fleet of ships is projected to exceed 300 ocean-going vessels for the first time in 2024. The increase in ships and itineraries is well-timed to meet strong demand for cruise travel, which is rebounding faster than international arrivals. Based on CLIA's forecast, cruise tourism will likely reach 106% of 2019 passenger volume in 2023. This compares to the UNWTO forecast (January 2023) that international tourist arrivals in 2023 will be 80% to 95% of 2019 levels.

**12. Traveler interest in booking an expedition cruise is higher than ever** as travelers seek more immersive, responsible, bucket-list travel experiences. The trend is evident across all age groups as the number of passengers sailing on expedition cruises more than doubled from 2016 to 2022. Other signs: Search results for expedition cruise travel to Antarctica increased 51% in 2022 compared to 2019. In addition, during 2022, 137,000 cruise travelers sailed on expedition ships. Though this number is lower than 2019 when 187,000 cruise travelers chose an expedition cruise, 2022 expedition passenger volume was nearly 70% higher than it was in 2016.

13. Cruise lines are offering more immersive cruise travel opportunities to passengers. Cruise lines are scheduling longer stays, including overnight stays, in certain ports of call.

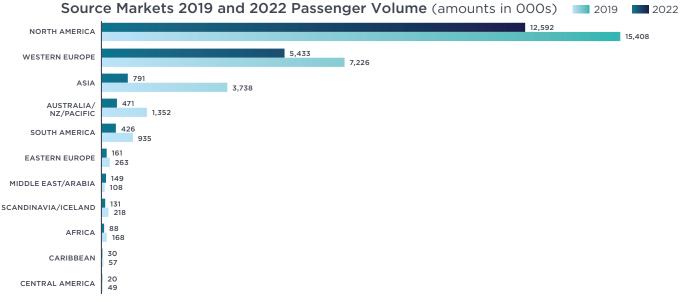




14. More cruise travelers plan to book longer cruises for their next holiday with 43% saying they plan to book a longer cruise and 43% saying they plan to book a similar-length cruise.

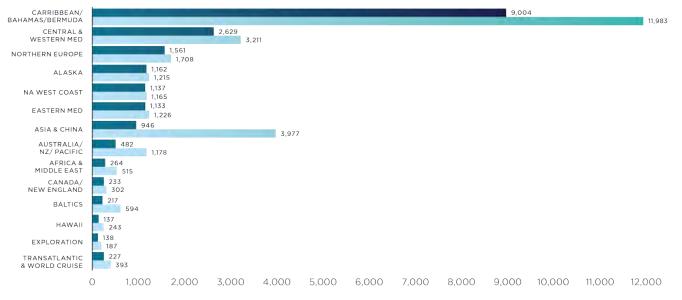
**15. Family and friends have the most influence on traveler decisions to book a cruise or not** with 86% of cruise travelers saying family and friends had either some influence or significant influence in their choice to cruise.

North America remains the largest source market with other markets increasing in popularity, especially the Med



Source: CLIA One Resource 2022 Passenger Data

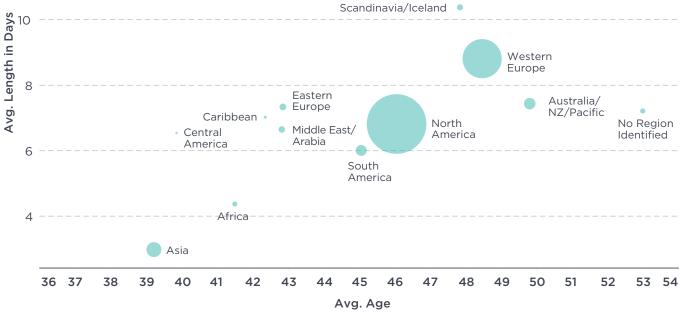
### The Caribbean remains the top destination for cruise travelers



Cruise Destinations 2019 and 2022 Passenger Volume (amounts in 000s)

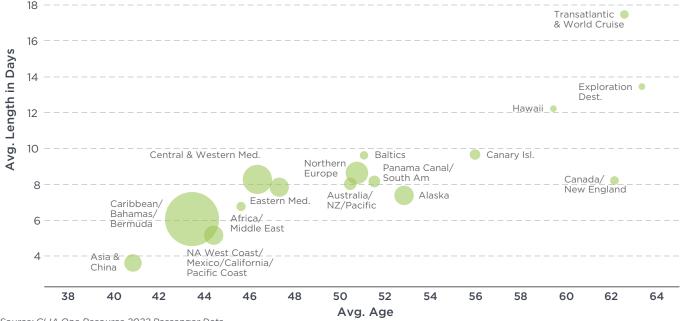
Source: CLIA One Resource 2022 Passenger Data

Average age and cruise length for top source markets, 2022



Source: CLIA One Resource 2022 Passenger Data

Average age and cruise length by destination/itinerary, 2022



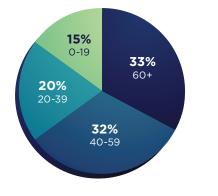
# **CRUISE FACTS, FIGURES, & TRENDS** Top 20 ports visited per year

PORT/DESTINATION	EMBARK & DISEMBARK	TRANSIT	TOTAL
Miami	2,526,900	42,350	5,096,150
Port Canaveral	2,013,340	282,700	4,308,940
Cozumel	31,820	3,893,590	3,893,590
Port Everglades	1,757,340	10,100	3,524,780
Nassau	500	3,311,700	3,312,700
Shanghai	1,622,700	13,500	3,258,900
Barcelona	661,630	1,215,000	2,538,260
Civitavecchia	596,650	1,218,000	2,412,100
Southampton	929,700	228,000	2,087,400
San Juan	399,870	1,219,600	2,019,340

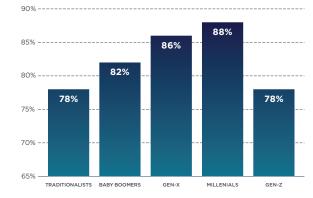
The future of cruise is the younger generation—and getting younger. GenX and Millennials are the most enthusiastic about planning a cruise holiday



Cruise Tourist Age Averages from 2018-2022



#### Millennials are the most enthusiastic cruisers of the future



% of Cruise Passengers Who Plan to Cruise Again

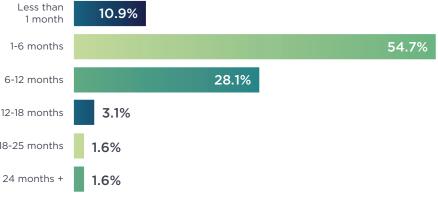
Source: CLIA Cruise Traveler Sentiment, Perception, and Intent Survey (March 2023)

Many cruise lines are increasing the number of single cabins as an increasing number of cruise travelers choose to cruise solo. Here's how far in advance solo travelers book their cruises:



#### How far in advance do you book your sailing?

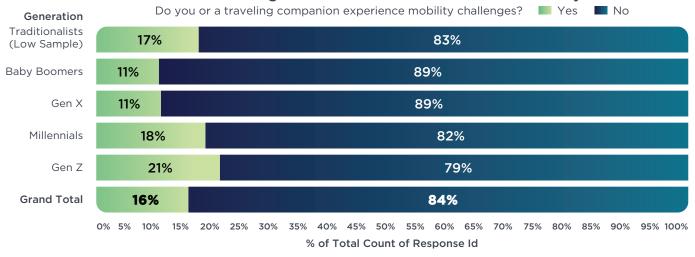
(solo travelers who have cruised before and will cruise again)



Source: CLIA Cruise Traveler Sentiment, Perception, and Intent Survey (March 2023)

# CRUISE FACTS, FIGURES, & TRENDS Accessibility is a growing need...and cruise lines are providing more wheelchair accessible options

#### Percentage of cruise travelers with limited mobility




Source: CLIA Cruise Traveler Sentiment, Perception, and Intent Survey (March 2023)

# A cruise holiday meets the needs of travelers with limited mobility more often than other holiday travel options

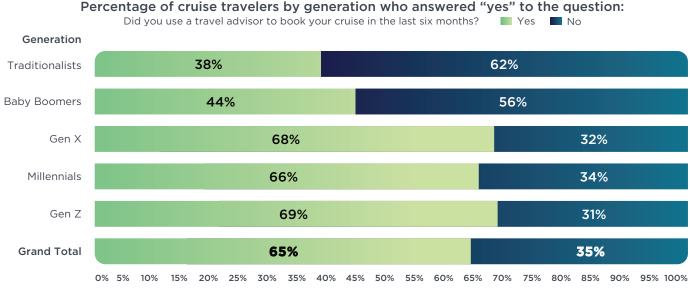
#### Percentage of travelers who said cruise is the only holiday travel option for them

Percentage of cruise travelers or those traveling with someone with limited mobility who responded yes



Source: CLIA Cruise Traveler Sentiment, Perception, and Intent Survey (March 2023)

Younger generations are using travel advisors to book cruises at a higher rate than other generations (who are more seasoned cruisers)

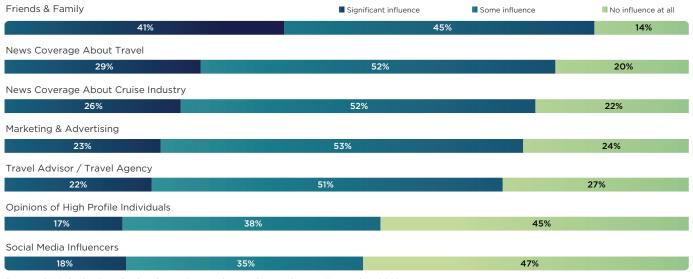


Source: CLIA Cruise Traveler Sentiment, Perception, and Intent Survey (March 2023)

### **CRUISE FACTS, FIGURES, & TRENDS**

# Family and friends have the strongest influence on traveler decisions to book a cruise or not

What level of influence do the following have on your decision to book a cruise?



Source: CLIA Cruise Traveler Sentiment, Perception, and Intent Survey (December 2022)

# THE PRESENT & FUTURE VALUE OF CRUISE TOURISM

CRUISE LINES INTERNATIONAL ASSOCIATION 39

# Operational ramp up and shipbuilding helped cruise contribute meaningful economic contributions despite loss in passenger volume

Although the majority of cruise markets remained closed during 2021, and restart in North America did not begin until the end of June, the cruise sector still produced some meaningful economic benefits.



Global: \$75B in total economic contribution, supporting 848K jobs



Europe: **\$44B in total economic contribution, supporting 315K jobs** 




Rest of the world: \$11B in total economic contribution, supporting 411K jobs

Source: CLIA 2021 Economic Impact Study, Oxford Economics. 2022 (Economic Impact results to be released in September 2023)

### THE PRESENT & FUTURE VALUE OF CRUISE TOURISM

Cruise tourists add value before, during, and after sailing





### Every 24 cruisers worldwide supports one full-time equivalent job

Cruisers spend an average of **\$750 USD per passenger** in port cities over the course of a typical seven-day cruise

# More than 6 in 10 people (63%)

who have taken a cruise say that they have returned to a destination that they first visited via cruise ship

Source: The Global Economic Contribution of Cruise Tourism in 2019, BREA

Source: CLIA SPI Survey, November 2021

# **THE PRESENT & FUTURE VALUE OF CRUISE TOURISM** Economic impact set to rebound

Strong demand and forecast for passenger volume bodes well for future economic contributions from cruise Looking ahead, the cruise sector is expected to move closer to 2019 levels in 2023 with passenger volume forecast to reach 27 million to 33 million cruisers globally.



Source: CLIA 2019 Economic Impact Study, Oxford Economics

Even though passenger and crew onshore visits were down nearly 90% in 2021 compared to 2019, total economic contribution from global cruise activity was only down 53% for the year.

As part of the responsible resumption of cruise, cruise lines generated direct spend as they ramped up operations. This helped mitigate the loss of cruise activity during a year where the largest cruise market in the world was open for just six months and other key markets had virtually no cruise activity (e.g., Asia, Australia, and Canada).

LEVELS	2021	2020	2019
PASSENGER AND CREW ONSHORE VISITS, MILLIONS	16	26	148
DIRECT EXPENDITURES, \$ BILLIONS	\$34	\$29	\$72
TOTAL OUTPUT CONTRIBUTION, \$ BILLIONS	\$75	\$63	\$54
TOTAL INCOME CONTRIBUTION, \$ BILLIONS	\$25	\$26	\$51
TOTAL EMPLOYMENT CONTRIBUTION, HEADCOUNT	862,025	576,451	1,166,213

% CHANGE RELATIVES TO 2019	2021	2020
PASSENGER AND CREW ONSHORE VISITS	-89%	-82%
DIRECT EXPENDITURES	-53%	-60%
TOTAL OUTPUT CONTRIBUTION	38%	17%
TOTAL INCOME CONTRIBUTION	-51%	-49%
TOTAL EMPLOYMENT CONTRIBUTION	-26%	-51%

Source: CLIA 2021 Economic Impact Study, Oxford Economics (2022 Economic Impact results to be released in September 2023)



#### Cruise line purchases were the main driver of economic contribution from cruise in the United States during 2021:

- U.S. embarkations in 2021 were 86% lower than levels in 2019—directly affecting the level of passenger and cruise spend during the year.
- However, cruise line purchases as part of the ramp-up of operations for cruise resumption in the U.S. at the end of June 2021 limited the impact.
- Wages for crew and staff appear to have been relatively stable during the pause in operations, and even increased in nominal terms.

Source: CLIA 2021 Economic Impact Study, Oxford Economics (2022 Economic Impact results to be released in September 2023)

ECONOMIC CONTRIBUTIONS	2021	2019	%CHANGE
DIRECT			
DIRECT CRUISE INDUSTRY EXPENDITURES, \$ BILLIONS	\$8.7	\$25.1	-65%
EMPLOYMENT	52,461	178,104	-71%
GROSS INCOME, \$ BILLIONS	\$3.0	\$9.0	-67%
TOTAL ECONOMIC IMPACT			
TOTAL OUTPUT, \$ BILLIONS	\$19.0	\$55.0	-65%
EMPLOYMENT	109,517	436,611	-75%
TOTAL GROSS INCOME, \$ BILLIONS	\$8.0	\$24.0	-67%

EXPENDITURES	2021	2019	%CHANGE
PASSENGERS SIURCED FROM US, MILLIONS	2.5	14.2	-82%
US EMBARKATION, MILLIONS	2.0	13.8	-86%
CRUISE LINES, \$ BILLIONS	\$6.3	\$18.1	-65%
PASSENGERS AND CREW, \$ BILLIONS	\$0.7	\$5.1	-86%
CREW GROSS WAGES, \$ BILLIONS	\$1.7	\$1.9	-12%
DIRECT US-BASED SPENDING, \$ BILLIONS	\$8.7	\$25.1	-65%

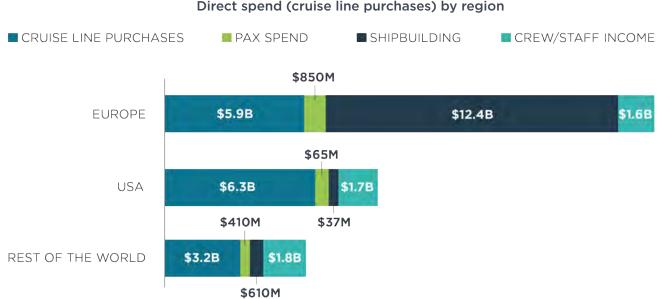
Source: CLIA 2021 Economic Impact Study, Oxford Economics (2022 Economic Impact results to be released in September 2023)

A strong shipbuilding sector was key to supporting economic impact in Europe

MARKET AREA	TOTAL SPEND	CRUISE LINE PURCHASES	PAX SPEND	SHIPBUILDING	CREW/STAFF INCOME
\$ AMOUNTS IN MILLION	٩S				
GLOBAL	\$35,371	\$15,415	\$1,912	\$13,033	\$5,011
EUROPE	\$20,740	\$5,944	\$847	\$12,381	\$1,558
USA	\$8,676	\$6,310	\$654	\$37	\$1,674
<b>REST OF THE WORLD</b>	\$5,955	\$3,160	\$411	\$605	\$1,779
€ AMOUNTS IN MILLIO	NS				
EUROPE	€17,629	€5,052	€720	€10,533	€1,324
REGIONAL DISTRIBUTI	ON				
EUROPE	59%	39%	44%	95%	31%
USA	25%	41%	34%	0%	33%
REST OF THE WORLD	17%	21%	22%	55%	36%

Regional view of direct economic impact

Source: CLIA 2021 Economic Impact Study, Oxford Economics (2022 Economic Impact results to be released in September 2023)



Direct spend (cruise line purchases) by region

Source: CLIA 2021 Economic Impact Study, Oxford Economics (2022 Economic Impact results to be released in September 2023)

# THE 2023-2028 ORDERBOOK

### THE 2023-2028 ORDERBOOK

# 14 new ships will enter service during 2023, offering new itineraries and experiences

CRUISE LINE	SHIP	SHIPYARD	FIRST SAILING*
CARNIVAL CRUISE LINE	Jubilee	Meyer-Werft (Germany)	Dec 2023
CELEBRITY CRUISES	Ascent	Chantiers de L'Atlantique (France)	Dec 2023
EMERALD CRUISES	Sakara	Halong Shipbuilding (Vietnam)	Aug 2023
EXPLORA JOURNEYS	Explora I	Fincantieri (Italy)	July 2023
MSC CRUISES	Euribia	Chantiers de L'Atlantique (France)	June 2023
NORWEGIAN CRUISE LINE	Viva	Fincantieri (Italy)	Aug 2023
OCEANIA CRUISES	Vista	Fincantieri (Italy)	May 2023
REGENT SEVEN SEAS CRUISES	Seven Seas Grandeur	Fincantieri (Italy)	Nov 2023
SCENIC YACHT CRUISES	Eclipse II	Rijeka (Croatia)	April 2023
SEABOURN	Pursuit	T. Mariotti (Italy)	Aug 2023
SILVERSEA CRUISES	Silver Nova	Meyer Werft (Germany)	Aug 2023
SWAN HELLENIC CRUISES	Hellenic Diana	Helsinki (Finland)	April 2023
VIRGIN CRUISE LINE	Brilliant Lady	Fincantieri (Italy)	Dec 2023
VIRGIN CRUISE LINE	Resilient Lady	Fincantieri (Italy)	May 2023

Source: CLIA orderbook data (\*CLIA cruise line member vessels scheduled for delivery in 2023, launch dates subject to change)

### THE 2023-2028 ORDERBOOK

CLIA cruise line members are introducing 44 new ships from 2023 through 2028

YEAR	# SHIPS	# LB CAPACITY	AVG. CAPACITY	MIN. CAPACITY	MAX. CAPACITY
2023	14	29,527	2,109	100	5,610
2024	12	30,064	2,505	200	5,714
2025	8	31,820	3,978	1,200	6,000
2026	4	14,082	3,521	922	5,610
2027	4	10,894	2,724	922	5,400
2028	2	4,572	2,286	922	3,650
Total	44	120,959	2,749	100	6,000

Source: CLIA orderbook data (2023-2028)

# About Cruise Lines International Association

Cruise Lines International Association (CLIA) is the world's largest cruise association, providing a unified voice for the industry as the leading authority of the global cruise community. Together with our members and partners, CLIA supports policies and practices that foster safe, healthy, and sustainable cruise operations; tourism strategies that maximize the socio-economic benefits of cruise travel; and technologies and innovations that protect and preserve our planet.

Our commitment to sailing to a better future extends well beyond minimizing environmental impacts to also include harnessing the power of travel to contribute to responsible tourism, connect people and places, and create positive travel experiences that inspire lifelong cruisers and generations of new-to-cruise travelers to sail responsibly.

CLIA's global headquarters are in Washington, DC, with regional offices located in North and South America, Europe, Asia, and Australasia. To learn more about the advancements our industry is making toward sustainable development goals that make cruise the best way to see the world, please visit cruising.org and cruiseinfohub.com.

### **CLIA MEMBERSHIP**

#### 53 Member Cruise Lines

- 43 Ocean Members (28 global + 15 regional) with 293 vessels
- 10 River Cruise Marketing Affiliates (3 global + 7 regional) with 194 vessels

OCEAN LOWER BERTHS	2021	2022	2023
Global	514,000	547,000	580,000
Regional	46,000	32,000	34,000
Total	560,000	579,000	614,000

Includes 95% of global ocean-going cruise passenger capacity

- Nearly 300 Executive Partners
- 75,000 Travel Trade Members: 15,000 Agencies 60,000 Agents

### **CLIA MEMBERSHIP**

CLIA global ocean cruise line members



180 FROM ORDINARY

VOYAGES

#### Notes:

Camival Corporation brands P&O UK and P&O Australia are CLIA regional cruise line members in Europe and Australia, respectively. TUI Cruises (a CLIA global cruise line member) and Hapag-Lloyd (a CLIA regional cruise line member in Europe) are part of a joint venture with Royal Caribbean Group.

### **CLIA MEMBERSHIP**

## CLIA regional ocean cruise line members



### **CLIA MEMBERSHIP**

CLIA river cruise marketing affiliate members





May 2023